THE EUROPEAN PHYSICAL JOURNAL C



Regular Article - Theoretical Physics

Generalized Galileon scenario inspires chaotic inflation

Matías López^{1,a}, Jorge Maggiolo^{1,b}, Nelson Videla^{1,c}, Pablo González^{2,d}, Grigoris Panotopoulos^{3,e}

- ¹ Instituto de Física, Pontificia Universidad Católica de Valparaíso, Avenida Brasil 2950, Casilla 4059, Valparaíso, Chile
- ² Sede Esmeralda, Universidad de Tarapacá, Avda. Luis Emilio Recabarren 2477, Iquique, Chile
- ³ Departamento de Física, Centro de Astrofísica e Gravitação, Instituto Superior Técnico-IST, Universidade de Lisboa-UL, Av. Rovisco Pais, 1049-001 Lisbon, Portugal

Received: 10 August 2019 / Accepted: 1 October 2019 / Published online: 11 October 2019 © The Author(s) 2019

Abstract We study chaotic inflation with a Galileon-like self-interaction $G(\phi, X)\Box\phi$, where $G(\phi, X)\propto X^n$. General conditions required for successful inflation are deduced and discussed from the background and cosmological perturbations under slow-roll approximation. Interestingly, it is found that in the regime where the Galileon term dominates over the standard kinetic term, the tensor-to-scalar ratio becomes significantly suppressed in comparison to the standard expression in General Relativity (GR). Particularly, we find the allowed range in the space of parameters characterizing the chaotic quadratic and quartic inflation models by considering the current observational data of Planck from the n_S-r plane. Finally, we discuss about the issue if the Galileon term is dominant by the end of inflation, this can affect the field oscillation during reheating.

1 Introduction

During the longest part of its lifetime, the universe has undergone a decelerating expansion, being dominated first by radiation and then by matter. However, there are two phases of accelerated expansion in the history of the universe at very early times and late-times as well. The first accelerating phase corresponds to inflation [1–4], which is widely accepted as the standard paradigm for describing the physics of the early universe. The first reason is due to the fact that several long-standing puzzles of the hot big-bang model (HBB), such as the horizon, flatness, and monopole problems, find a natural explanation in the framework of inflationary universe. In addition, and perhaps the most intriguing feature of inflation,

 $^a\,e\text{-mail:}\;matias.lopez.g@\,mail.pucv.cl$

is that it gives us a causal explanation of the origin of the cosmic microwave background (CMB) temperature anisotropies [5], while at the same time it provides us with a mechanism to explain the large-scale structure (LSS) of the universe, since quantum fluctuations during the inflationary era may give rise to the primordial density perturbations [6–11].

The dynamics of inflation can be studied under the so-called the slow-roll approximation (see, e.g. [12]). When the slow-roll approximation breaks down inflation ends and the universe enters into the radiation era of standard hot bigbang cosmology. The transition era after the end of inflation, during which the inflaton is converted into the particles that populate the universe later on is called reheating [13,14], the physics of which is complicated, highly uncertain, and in addition it cannot be directly probed by observations. One may obtain, however, indirect constraints on reheating according to the following strategy: First we parametrize our ignorance assuming for the fluid a constant equation-of-state w_{re} during reheating, and then we find certain relations between the duration of reheating N_{re} and the reheating temperature T_{re} with w_{re} and inflationary observables [15–17].

The second accelerating phase of the universe corresponds to the current cosmic acceleration supported from type Ia Supernovae data [18,19], CMB data [20–22] as well as Baryon Acoustic Oscillation data [23,24]. The most economical Λ CDM model, which is based on a positive cosmological constant and cold dark matter, suffers from the cosmological constant problem [25]. Large-scale modifications of General Relativity (GR), such as f(R) theories of gravity [26,27], Brans–Dicke theory (BD) [28], DGP brane model [29] and Galileon gravity [30], are capable of explaining the late-time acceleration of the universe without a cosmological constant. For a review on modified gravity and Cosmology see e.g. [31]. In a little known paper in 1974 Horndeski found the most general scalar-tensor theory having second order equations of motion [32]. It turns out [33] that Horndeski's theory



^b e-mail: jorge.maggiolo.t@mail.pucv.cl

^c e-mail: nelson.videla@pucv.cl

d e-mail: pgonzalezv@uta.cl

e e-mail: grigorios.panotopoulos@tecnico.ulisboa.pt

839 Page 2 of 9 Eur. Phys. J. C (2019) 79:839

includes both the canonical scalar field and k-essence [34], while at the same time accommodates f(R) theories, BD theory and galileon gravity [35–38]. The Horndeski theory provides us with a general framework to accounting for the current accelerated expansion of the universe and the inflationary phase of the very early universe as well. For a review on current status of Horndeski's theory see e.g. [39], while for a detailed classification of cosmologies with Kinetic Gravity Braiding (KGB) $G(\phi, X) \sim X$ [40,41] see [42].

Regarding the observational constraints, specially those coming from measurement of the speed of gravitational waves (GWs) $c_{\rm GW}$, restrict dramatically Horndeski's theory. The nearly simultaneous detection of gravitational waves GW170817 and the γ -ray burst GRB 170817A provides a tight constraint on $c_{\rm GW}$ [43,44]

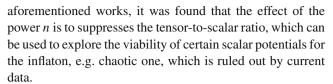
$$-3 \times 10^{-15} < c_{\rm GW} - 1 < 7 \times 10^{-16},\tag{1}$$

which basically means that GWs propagate at the speed of light. It is worth mentioning that [45,46] were the first papers to study the implications for modified theories of gravity from an electromagnetic counterpart measurement to a LIGO/VIRGO gravitational wave emitted by a neutron star merger. Then, in order to have $c_{\rm GW}=1$ irrespective of the background cosmological evolution within Horndeski's theory, its Lagrangian is restricted to be [47–49]

$$\mathcal{L} = f(\phi) R + K(\phi, X) - G(\phi, X) \Box \phi, \tag{2}$$

leaving this theory constructed only with non-minimally coupling, k-essence, and cubic Galileon sectors.

Although single-field slow-roll inflation in GR provides us with the best fit to the data [50], considering alternative, non-standard scenarios, are motivated by the fact that certain scalar potentials for the inflaton coming from Particle Physics [51–53], such as the chaotic quadratic or the chaotic quartic ones [54], are ruled out by current data. More generally, the monomial potential $V(\phi) = V_0(\phi/M_{pl})^p$ is ruled out by Planck 2018 data for $p \ge 2$ [50]. For instance, a non-minimal coupling to gravity can save the chaotic potential [55-58]. Potential-driven Galileon inflation was studied in [59,60] for a Galileon-self coupling of the form $G(\phi, X) = -X/M^3$, bringing chaotic inflation to be compatible with current observations on the tensorto-scalar ratio available at that time [20]. Nevertheless, the latest data from the Keck Array/BICEP2 and Planck collaborations [61] constraints robustly the tensor-to-scalar ratio. In this direction, the authors in [62] studied the phenomenological consequences of a Galileon self-coupling of the form $G(\phi, X) \propto f(\phi)X$, reconciling the chaotic potential with current observations with a particular choice of $f(\phi)$. In [63] it was studied G-inflation with a generalized expression for the Galileon-self interaction given by $G(\phi, X) \propto X^n$ (suggested for the first time in [64]), while in [65] the authors proposed the generalization $G(\phi, X) \propto \phi^{\nu} X^{n}$. In both



In this way, the main goal of the present work is to study the viability of chaotic monomial potential $V(\phi) = V_0(\phi/M_{pl})^p$ within the G-inflation scenario (2) with the following expression for the Galileon self-interaction

$$G(\phi, X) = \frac{c}{M^{4n-1}} X^n. \tag{3}$$

The plan of our work is as follows: In the next section we briefly present the dynamics of Galileon inflation, and we summarize the basic formulas we shall be using. In Sect. 3 we apply the general framework presented in previous section to the chaotic potential, then we discuss our numerical results for the particular cases of chaotic quadratic and quartic potentials, and we finally summarize our findings and presents our conclusions in the fourth section.

2 G-inflation

In this section we give a brief review on the background dynamics and the cosmological perturbations in the framework of G-inflation with a power-law Galileon self-coupling.

2.1 Background dynamics

Our starting point, is the action for the Galileon scenario (2) with minimal coupling to gravity, i.e. $f(\phi) = \frac{M_{pl}^2}{2}$, which becomes

$$S = \int \sqrt{-g} \left(\frac{M_{pl}^2}{2} R + K(\phi, X) - G(\phi, X) \Box \phi \right) d^4 x . \tag{4}$$

Here, g corresponds to the determinant of metric tensor $g_{\mu\nu}$, M_{pl} is the reduced Planck mass, R denotes the Ricci scalar and $X = -g^{\mu\nu}\partial_{\mu}\phi\partial_{\nu}\phi/2$. The scalar field is denoted by ϕ and the functions K and G have an arbitrary dependence on X and ϕ .

By assuming a spatially flat Friedmann–Lemaître–Robertson–Walker (FLRW) metric and a homogeneous scalar field $\phi = \phi(t)$, then the modified Friedmann equations can be written as [35,36]

$$3M_{pl}^2H^2 + K + \dot{\phi}^2(G_{\phi} - K_X) - 3HG_X\dot{\phi}^3 = 0,$$
 (5)

and

$$-M_{pl}^{2}\left(2\dot{H}+3H^{2}\right)+K-\dot{\phi}^{2}(G_{\phi}+G_{X}\ddot{\phi})=0,$$
 (6)



Eur. Phys. J. C (2019) 79:839 Page 3 of 9 839

where $H=\frac{\dot{a}}{a}$ corresponds to Hubble rate and a denotes the scale factor. In the following, we will consider that the dots denote differentiation with respect to cosmic time and the notation K_X denotes $K_X=\partial K/\partial X$, while K_{XX} corresponds to $K_{XX}=\partial^2 K/\partial X^2$, and G_ϕ means $G_\phi=\partial G/\partial \phi$, etc.

From variation of the action (4) with respect to the scalar field we have

$$3\dot{H}G_X\dot{\phi}^2 + \ddot{\phi}\left[3HG_{XX}\dot{\phi}^3 - \dot{\phi}^2(G_{\phi X} - K_{XX})\right]$$

$$+ 6HG_X\dot{\phi} - 2G_{\phi} + K_X$$

$$+ 3HG_{\phi X}\dot{\phi}^3 + \dot{\phi}^2(9H^2G_X - G_{\phi \phi} + K_{\phi X}) - K_{\phi}$$

$$- 3H\dot{\phi}(2G_{\phi} - K_X) = 0.$$
(7)

In the specific cases in which the functions $K = X - V(\phi)$ (with $V(\phi)$ being the effective potential for the scalar field) and G = 0, standard single field inflation in the context of general relativity (GR) is recovered.

In order to study the model of G-inflation, for the function $K(\phi, X)$ we choose

$$K(\phi, X) = X - V(\phi), \tag{8}$$

while for the Galileon self-coupling $G(\phi, X)$, following Refs. [63–65], we take a generalized expression

$$G(\phi, X) = \frac{c}{M^{4n-1}} X^n, \tag{9}$$

where c is a dimensionless constant to be fixed, M is a mass scale, and n is a positive integer power. The case n=1 was studied previously in Ref. [60] for chaotic inflation, whose theoretical predictions were consistent with data available at that time.

Following Ref. [35], we will consider the model of G-inflation under the slow-roll approximation. In this sense, the effective potential dominates over the functions X, $|G_XH\dot{\phi}^3|$. Thus, under this approach, the Friedmann equation given by Eq. (5) can be approximated to

$$3M_{pl}^2H^2 \simeq V(\phi). \tag{10}$$

In context of slow-roll approximation, we can introduce the set of slow-roll parameters for G-inflation, defined as [35]

$$\delta_X = \frac{K_X X}{M_{pl}^2 H^2}, \quad \delta_{GX} = \frac{G_X \dot{\phi} X}{M_{pl}^2 H},$$

$$\varepsilon_1 = -\frac{\dot{H}}{H^2}, \quad \epsilon_2 = -\frac{\ddot{\phi}}{H \dot{\phi}} = -\delta_{\phi}.$$
(11)

From the parameters defined above and combining with the Friedmann equations (5) and (6), the slow-roll parameter ε_1 can be rewritten as

$$\varepsilon_1 = \delta_X + 3\delta_{GX} - \delta_\phi \delta_{GX}. \tag{12}$$

Now, from the functions $K(\phi, X)$ and $G(\phi, X)$ given by Eqs. (8) and (9), respectively, and considering the slow-roll parameters from Eqs. (11) and (12), the equation of motion for the scalar field is rewritten as

$$3H\dot{\phi}(1-\epsilon_2/3) + \frac{3nc}{M^{4n-1}}X^{n-1}H^2\dot{\phi}^2(3-\epsilon_1-2n\epsilon_2) = -V_{,\phi}.$$
(13)

Within the slow-roll analysis, we are going to consider that the slow-roll parameters $|\varepsilon_1|$, $|\varepsilon_2| \ll 1$, see Ref. [35]. Then, a leading order of slow-roll approximation, the equation of motion for the scalar field, given by Eq. (13), yields

$$3H\dot{\phi}(1+\mathcal{A}) \simeq -V_{.\phi}\,,\tag{14}$$

where A being a function defined as follows

$$A \equiv 3 \frac{\delta_{GX}}{\delta_{X}} = \frac{3 c n}{2^{n-1} M^{4n-1}} \dot{\phi}^{2n-1} H. \tag{15}$$

By combining Eqs. (10) and (14), the slow-roll parameter δ_X may bew rewritten as

$$\delta_X \simeq \frac{\epsilon}{(1+A)^2},\tag{16}$$

where $\epsilon = \frac{M_{pl}^2}{2} \left(\frac{V_{,\phi}}{V}\right)^2$ is the usual slow-roll parameter for standard inflation. Accordingly, the slow-roll parameter ε_1 now becomes

$$\varepsilon_1 = -\frac{\dot{H}}{H^2} \simeq (1+A)\delta_X \simeq \frac{\epsilon}{1+A}.$$
 (17)

As it can bee seen from Eq. (17), the conventional slow-roll inflation corresponds to the limit $\mathcal{A} \to 0$, in which $\varepsilon_1 \simeq \epsilon \simeq \delta_X$. For small M, there appears a regime where the Galileon self-interaction dominates over the standard kinetic during inflation, i.e. $\mathcal{A} \gg 1$ ($\delta_{GX} \gg \delta_X$), and the evolution of ϕ slows down relative to those in standard inflation.

An important issue is the appearance of ghosts and Laplacian instabilities in the regime $\mathcal{A}\gg 1$ (see , e.g. Ref. [66] for an extensive analysis). From Eq. (15), and noting that, during inflation, $V_{,\phi}>0$ and $\dot{\phi}<0$, in order to avoid the appearance of ghosts and Laplacian instabilities, we demand the condition $c\,\dot{\phi}^{2n-1}>0$ (c=-1). From Eq. (17), the end of inflation is now determined by

$$\epsilon_V(\phi_{end}) = 1 + \mathcal{A}(\phi_{end}). \tag{18}$$

The number of e-folds in the slow-roll approximation we obtain

$$\mathcal{N} \simeq \frac{1}{M_{pl}^2} \int_{\phi_{end}}^{\phi_*} (1 + \mathcal{A}) \frac{V}{V_{,\tilde{\phi}}} d\tilde{\phi}, \tag{19}$$

where ϕ_* and ϕ_{end} are the values of the scalar field when the cosmological scales crosses the Hubble-radius and at the end of inflation, respectively. As it can be seen, the number of *e*-folds is enhanced due to an extra term of (1 + A). This



839 Page 4 of 9 Eur. Phys. J. C (2019) 79:839

implies a more amount of inflation, between these two values of the field, compared to standard inflation.

2.2 Perturbations

In the following, we present a brief review of the basic relations governing the dynamics of cosmological perturbations in the framework of G-inflation, based mainly on Refs. [35,67,68].

Regarding the power spectrum of the primordial scalar perturbations $\mathcal{P}_{\mathcal{S}}$, in the slow-roll approximation it can be written as

$$\mathcal{P}_{\mathcal{S}} \simeq \left. \frac{H^2 \, q_s^{1/2}}{8\pi \, M_{pl}^2 \, \varepsilon_{\mathcal{S}}^{3/2}} \right|_{c_s k = aH} \,,$$
 (20)

where the functions q_s and ε_s are defined as

$$q_s = M_{pl}^2 \left(\delta_X + 2\delta_{XX} + 6\delta_{GX} + 6\delta_{GXX} - 2\delta_{G\phi} \right), \quad (21)$$

and

$$\varepsilon_{\mathcal{S}} = \delta_X + 4\delta_{GX} - 2\delta_{G\phi}$$
, where $\delta_{XX} = \frac{K_{XX}X^2}{M_{pl}^2H^2}$,

and
$$\delta_{GXX} = \frac{G_{XX}\dot{\phi}X^2}{M_{pl}^2H}$$
. (22)

Here, c_s^2 is the propagation speed of a scalar mode squared, which is defined through the relation

$$c_s^2 = \frac{\varepsilon_S}{q_s} M_{pl}^2. \tag{23}$$

In this form, by assuming the explicit form of functions K and G, given respectively by Eqs. (8) and (9), it is found that the functions q_s and ε_S are rewritten as

$$q_s = \frac{X}{H^2} (1 + 2nA)$$
, and $\varepsilon_S = \frac{X}{M_{pl}^2 H^2} \left(1 + \frac{4}{3}A \right)$. (24)

From Eq. (20) and considering functions already defined above, the scalar power spectrum in the slow-roll approximation results

$$\mathcal{P}_{\mathcal{S}} \simeq \frac{H^2 (1 + 2n\mathcal{A})^{1/2}}{8\pi^2 M_{pl}^2 \delta_X (1 + 4\mathcal{A}/3)^{3/2}}$$
$$\simeq \frac{V^3 (1 + \mathcal{A})^2 (1 + 2n\mathcal{A})^{1/2}}{12\pi^2 M_{pl}^6 V_{\phi}^2 (1 + 4\mathcal{A}/3)^{3/2}},$$
 (25)

and the scalar propagation speed squared becomes

$$c_s^2 = \frac{1 + 4\mathcal{A}/3}{1 + 2n\mathcal{A}} \le 1. \tag{26}$$

In particular, in the limit $A \gg 1$, c_s^2 reduces to

$$c_s^2 \simeq \frac{2}{3n},\tag{27}$$



where the power n is such that $n \ge 2/3$. Then, the background dynamics evolves such that Eqs. (24) and (26) yield $q_s > 0$ and $c_s^2 > 0$, avoiding Laplacian instabilities and ghosts.

In the limit $A \gg 1$, the scalar power spectrum, given by Eq. (25), becomes approximately

$$\mathcal{P}_{\mathcal{S}} \simeq \frac{3H^4\sqrt{6n}}{64\pi^2 X \mathcal{A}} \simeq \frac{\sqrt{6n} V^3 \mathcal{A}}{32\pi^2 M_{pl}^6 V_{\phi}^2}.$$
 (28)

Also, the scalar spectral index $n_{\mathcal{S}}$ associated with the tilt of the power spectrum, characterizes its scale dependence and it is defined as $n_{\mathcal{S}}-1=\frac{d\ln\mathcal{P}_{\mathcal{S}}}{d\ln k}\Big|_{c_sk=aH}$. Thus, from Eq. (25) and considering that under slow-roll approximation $d\ln k \simeq Hdt$, the scalar spectral index yields

$$n_{\mathcal{S}} \simeq 1 - \frac{6\epsilon}{1+\mathcal{A}} + \frac{2\eta}{1+\mathcal{A}} + \frac{\dot{\mathcal{A}}}{H} \left[\frac{2}{1+\mathcal{A}} + \frac{n}{1+2n\mathcal{A}} - \frac{2}{1+4\mathcal{A}/3} \right], \tag{29}$$

where ϵ and η are the standard slow-roll parameters, defined as

$$\epsilon = \frac{M_{pl}^2}{2} \left(\frac{V_{\phi}}{V}\right)^2, \quad \text{and} \quad \eta = M_{pl}^2 \frac{V_{\phi\phi}}{V},$$
(30)

respectively. Here, we observe that in the limit $\mathcal{A} \to 0$, the scalar spectral index given by Eq. (29) coincides with the expression obtained in standard inflation in GR, where $n_{\mathcal{S}} \simeq 1 - 6\epsilon + 2\eta$. On the other hand, in the limit $\mathcal{A} \gg 1$, where the Galileon term dominates the inflaton dynamics, the scalar index $n_{\mathcal{S}}$ results

$$n_{\mathcal{S}} \simeq 1 - \left(5 + \frac{1}{n}\right) \frac{\epsilon}{\mathcal{A}} + \left(1 + \frac{1}{2n}\right) \frac{\eta}{\mathcal{A}}$$
 (31)

Regarding tensor perturbations in the framework of Ginflation, the expression for the power spectrum becomes similar to those obtained in standard inflation in GR

$$\mathcal{P}_{\mathcal{T}} = \frac{2H^2}{\pi^2 M_{pl}^2}.\tag{32}$$

Accordingly, the tensor-to-scalar ratio, defined as $r = \mathcal{P}_{\mathcal{T}}/\mathcal{P}_{\mathcal{S}}$, in the framework of G-inflation under slow-roll approximation can be written as

$$r = \frac{\mathcal{P}_{\mathcal{T}}}{\mathcal{P}_{\mathcal{S}}} \simeq 16\epsilon \left[\frac{(1 + 4\mathcal{A}/3)^{3/2}}{(1 + \mathcal{A})^2 (1 + 2n\mathcal{A})^{1/2}} \right].$$
 (33)

Again, we note that in the limit $\mathcal{A} \to 0$, the tensor-to-scalar ratio coincides with the expression obtained in standard inflation, where $r \simeq 16\epsilon$. Now, in the opposite limit, $\mathcal{A} \gg 1$, the tensor-to-scalar ratio r is approximated to

Eur. Phys. J. C (2019) 79:839 Page 5 of 9 839

$$r \simeq \frac{4\sqrt{2}}{3^{3/2}} \frac{16\epsilon}{\sqrt{n} \ \mathcal{A}},\tag{34}$$

which is suppressed by a factor $\sim \sqrt{n} A$ in comparison to the standard expression in GR. Moreover, the expression of above agrees with Ref. [60] for n = 1. With is, Galileon inflation becomes phenomenologically distinguishable from standard inflation, which enables us to explore the viability of certain scalar potentials for the inflaton, such as monomial one, which is ruled out by current data.

3 G-inflation with a chaotic potential: results for $A \gg 1$

For concreteness and comparison with previous works, we are going to study chaotic inflation, characterized by a potential of the form

$$V(\phi) = V_0(\phi/M_{pl})^p, \quad (p > 0), \tag{35}$$

where V_0 and p are real constants and M_{pl} is the reduced mass Planck. In addition, we shall consider the presence of the Galileon-like self-interaction given by Eq. (9). In order to derive analytical expressions for the quantities which describe the background dynamics, we restrict ourselves to the regime dominated by the Galileon term, $A \gg 1$ ($M \rightarrow$ 0). Otherwise, the full analysis of the model requires numerical solving of the background as well as perturbation dynam-

For the background dynamics of our concrete model, it is found that A as a function of the inflaton fields is given by

$$\mathcal{A}(\phi) = 6^{\frac{1}{2} \left(\frac{1}{n} - 1\right)} n^{\frac{1}{2n}} p^{1 - \frac{1}{2n}} \frac{\sqrt{V_0}}{M^2} \left(\frac{M}{M_{nl}}\right)^{\frac{1}{2n}} \left(\frac{\phi}{M_{nl}}\right)^{\frac{p}{2} + \frac{1}{2n} - 1}.$$
 (36)

After replacing the equation of above into Eq. (18), we may compute the value of the scalar field at the end of inflation ϕ_{end} , yielding

$$\frac{\phi_{end}}{M_{pl}} = \left[\frac{3^{n-1}p^{2n+1}}{2^{n+1}n} \frac{M_{pl}}{M} \left(\frac{M^{4n}}{V_0^2} \right) \right]^{\frac{1}{1+n(2+p)}}.$$
 (37)

Then, analytical integration of Eq. (19) gives us an expression for the scalar field at the Hubble-radius crossing ϕ_* in terms of \mathcal{N} and the parameters characterizing our model.

Substituting the previous solution (not shown) into Eq. (28) and using the Planck normalization $\mathcal{P}_{\mathcal{S}} = 2.169 \times 10^{-9}$ [50],

$$\frac{V_0}{M_{pl}^4} \left(\frac{M_{pl}}{M}\right)^{\frac{p(1-4n)}{2n+1}}$$

$$= \left[\alpha_0 \frac{\left(2.169 \times 10^{-9} \pi^2 p\right)^{1+n(2+p)}}{\left(\frac{\mathcal{N}}{3} \left[1+n(2+p)\right] + \frac{np}{3}\right)^{1+n(2+3p)}} \right]^{\frac{1}{2n+1}}, \quad (38)$$

$$n \gtrsim 5.$$

where α_0 is a constant defined as

$$\alpha_0 = \left(\frac{1}{9p}\right)^p 2^{11+22n+2p+13np} n^{\frac{1+2n+2p+5np}{2}}.$$
 (39)

It is worth to mention that Eq. (38) evaluated at n = 1 reduces to those found on Ref. [60]. If the power n of the generalized expression of the Galileon-self coupling has a fixed value, V_0 tends to be larger for smaller M. Now, when the mass scale M is fixed, V_0 tends to be smaller for larger n.

The predicted scalar spectral index (31) and the tensor-toscalar ratio r (34), both expressed in terms of the number of e-folds \mathcal{N} , become

$$n_{\mathcal{S}} = 1 - \frac{1 + (2 + 3p)n}{(1 + n(2 + p))\mathcal{N} + np},\tag{40}$$

$$r = \frac{64\sqrt{6}}{9} \frac{p\sqrt{n}}{(1+n(2+p))\mathcal{N} + np}.$$
 (41)

Again, these expressions reduced to those obtained in Ref. [60] for n = 1. Before study some particular cases, we way analyse the effect of the power n on the values for n_S and r. In particular, for larger n, the scalar spectral index tends to $\frac{(2+p)\mathcal{N}-2(p+1)}{(2+p)\mathcal{N}+p}$, while the tensor-to-scalar ratio tends to zero. For concreteness, we shall study the quadratic potential (p = 2) and the quartic one (p = 4) separately.

$$3.1 p = 2$$

In first place, we shall focus on chaotic quadratic inflation (p = 2). Then, $n_{\mathcal{S}}$ (40) and r (41) are certain functions of the number of e-folds \mathcal{N} and the power n. In this way, we plot parametrically r versus $n_{\mathcal{S}}$, by varying \mathcal{N} and n simultaneously in a wide range, in the same plot with the allowed contour plots of the latest Planck data as well the theoretical predictions for standard chaotic quadratic inflation (vellow line), as is shown in Fig. 1. On the $n_S - r$ plane, as n increases for a fixed N the shown curves lead to lower tensor-to-scalar ratio. Hence, the theoretical prediction lies inside the 95 % C.L. region from Planck 2018 [50] when the power n takes the following values:

• For $\mathcal{N} = 50$,

$$n \gtrsim 8.$$
 (42)

• For N = 60,

$$n \gtrsim 4. \tag{43}$$

$$n \gtrsim 5.$$
 (44)



839 Page 6 of 9 Eur. Phys. J. C (2019) 79:839

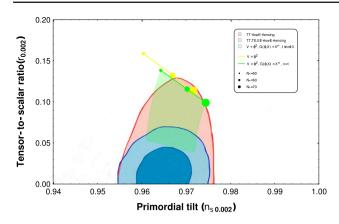


Fig. 1 Allowed contours at the 68 and 95 % C.L., from the latest Planck data [50] and theoretical predictions in the $n_S - r$ plane for chaotic quadratic inflation (p = 2) in our model (green-shadow region) and the standard scenario (yellow-line)

As it can be seen from Fig. 1, for n=1 the tensor to-scalar ratio becomes slowly decreased in comparison to the standard scenario, e.g., for $\mathcal{N}=60$ we have that $r\simeq 0.115$, which agrees with Ref. [60]. Nevertheless, this former result was supported by last data of WMAP [20], the current available data at that time. Otherwise, for $n\simeq 4$, the scalar spectral index and tensor-to-scalar ratio becomes $n_{\mathcal{S}}\simeq 0.968$ and $r\simeq 0.07$ at $\mathcal{N}=60$, being supported by current bounds of latest Planck data.

Considering that the lower bound on n for $\mathcal{N}=60$ is $n \simeq 4$, Eq. (36), leads to the following relation

$$A \simeq 3.23 \times 10^{-10} \left(\frac{M_{pl}}{M}\right)^{10/3},$$
 (45)

which means that, in order to be within the regime $\mathcal{A} \gg 1$, the mass scale is such that $M \ll 1.42 \times 10^{-3}~M_{pl}$. Accordingly, the Planck normalization (38) yields $V_0 \gg 8.49 \times 10^{-12}~M_{pl}^4$. Now, From the expression for the inflaton potential (35), if we identifying $V_0 \sim m^2~M_{pl}^2$, the former constraint on V_0 translates into a lower bound for the mass of the inflaton given by $m \gg 2.91 \times 10^{-6}~M_{pl}^2$. In this context, the mass for the inflaton field can be even larger than those predicted in standard inflation.

$$3.2 p = 4$$

Now, we turn on the theoretical predictions for the particular case of chaotic quartic inflation (p=4). In similar fashion as we did for the chaotic quadratic potential, we plot parametrically r (41) versus n_S (40), by varying $\mathcal N$ and n simultaneously in a wide range, in the same plot with the allowed contour plots of the latest Planck data, as is shown in Fig. 2. In this case, the theoretical prediction of standard chaotic quartic inflation is not shown explicitly, since the value of the tensor-to-scalar ratio r is well outside the range constrained

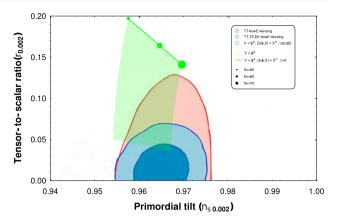


Fig. 2 Allowed contours at the 68 and 95 % C.L., from the latest Planck data [50] and theoretical predictions in the $n_S - r$ plane for chaotic quartic inflation (p = 2) in our model (green-shadow region)

by Planck 2018 data. As it can be seen from Fig. 2, as the power n increases for a fixed \mathcal{N} , the shown curves lead to lower tensor-to-scalar ratio. Moreover, the curve for $\mathcal{N}=50$ is always outside the 95 % C.L. region for any value of n. Otherwise, for $\mathcal{N}=60$ and $\mathcal{N}=70$, the theoretical predictions enter to the 95 % C.L. region from Planck 2018 when the power n takes the following values:

• For $\mathcal{N} = 60$, $n \gtrsim 9. \tag{46}$

• For $\mathcal{N} = 70$,

$$n \gtrsim 6.$$
 (47)

For a sake of comparison, the tensor-to-scalar ratio for n=1 at $\mathcal{N}=60$ is $r\simeq 0.164$, which agrees with those found in Ref. [60], being also supported by current observational data at that time [20], but incompatible with current Planck data. Recall that, in order to be in agreement with the current upper bound on the tensor-to-scalar ratio, the power n of the Galileon coupling must satisfy the lower bound $n\gtrsim 9$, for $\mathcal{N}=60$. Particularly, for $n\simeq 9$, the scalar spectral index and tensor-to-scalar ratio becomes $n_{\mathcal{S}}\simeq 0.962$ and $r\simeq 0.06$, being supported by current bounds of latest Planck data.

With regard to the consistency of the dynamics evolving according to the Galileon dominated regime $\mathcal{A}\gg 1$, from Eq. (36) it is found that the mass scale M for $\mathcal{N}=60$ satisfies $M\ll 1.61\times 10^{-3}~M_{pl}$. On the other hand, by identifying $V_0\sim \lambda~M_{pl}^4$, Planck normalization (38) and the lower limit for M set a lower bound for λ , yielding $\lambda\gg 3.67\times 10^{-15}$. Hence, the prediction for the coupling λ within standard inflation becomes smaller than those we already found in our generalized Galileon scenario.



Eur. Phys. J. C (2019) 79:839

3.3 The issue of instabilities when $A \gg 1$

As we have seen, for both chaotic quadratic and quartic potential, the tensor-to-scalar ratio r gets smaller, yielding that the theoretical curves lie inside the 95% C.L. as well as 68% C.L. observational contours. Nevertheless, if the Galileon self-interaction is still dominating over the standard kinetic term after the end of inflation, the coherent oscillations of the inflaton field are spoiled [60]. Roughly speaking, $\dot{\phi}$ passes from $\dot{\phi}>0$ to $\dot{\phi}<0$, which translates into a negative propagation speed squared of a scalar mode, $c_s^2<0$, leading in turn to the instability of small-scale perturbations.

A possible way out of the issue of above is to study the dynamics of our scenario in a full regime, without any approximation. As a first approach, we solve numerically the full background equations of motion (5), (6), and (7) from inflation up to the oscillatory regime. We restrict ourselves to the case p=2, and as a first approach, the parameter values characterizing the model are assumed that do not differ from those already obtained in the regime $\mathcal{A} \gg 1$.

The numerical procedure is summarized as follows: we rewrite Eqs. (5), (6), and (7) in terms of the the number of e-folds N, which relates to the Hubble rate H through dN = Hdt. Recall that Eqs. (5), (6), and (7) are not independent, hence me may solve a system of two coupled differential equations for $\phi(N)$ and H(N). Considering that slow-roll is an attractor, the initial conditions for ϕ , $\dot{\phi}$, and H can be derived from the slow-roll equations themselves. Then, after solving for $\phi(N)$ and H(N), we compute the slow-roll parameter ε_1 , the scalar propagation speed squared c_s^2 as well as the function q_s . In order to get 60 e-folds of inflation and the behaviour of the solutions shown in Figs. 3 and 4, we choose the following set of values for the specific chaotic quadratic potential (p = 2) model:

$$n = 4$$
, $M = 1.1 \times 10^{-3} M_{pl}$, $V_0 = 2.02 \times 10^{-11} M_{\odot}$

The upper plot of Fig. 3 shows the evolution of inflaton field for the last 5 e-folds of inflation and the subsequent oscillatory stage. As it can seen, the transition from inflation and the time when damped oscillations take place is almost instantaneous. In practice, the duration of last stage is around one e-fold before the numerical computation stops. The lower plot depicts the evolution of the slow-roll parameter ε_1 (12) for the last 5 e-folds of inflation and the subsequent oscillatory stage. Note that during slow-roll inflation $\varepsilon_1 \ll 1$ and at the end of inflation it becomes equal to one at N = 60. Shorty after the end of inflation takes place the kinetic epoch and then, ε_1 becomes to oscillate during around one e-fold before the numerical computation stop. Since there is no coupling of the inflaton to other matter components, e.g. a radiation fluid, ε_1 will oscillate and does not stabilize to a fixed value (see Ref. [69] for a further analytical and numerical analysis).

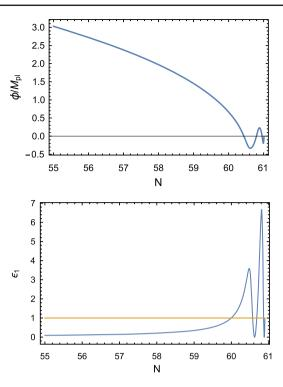


Fig. 3 Upper and lower plot depict the evolution of slow-roll parameter ε_1 and the inflaton field from the last 5 *e*-folds on inflation and the end of oscillatory stage, respectively

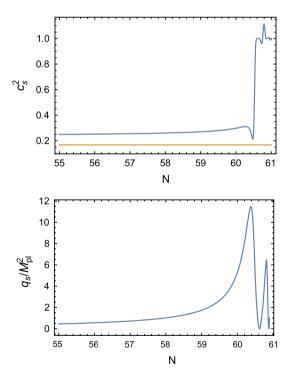


Fig. 4 Upper and lower plot depict the evolution of the scalar propagation speed squared c_s^2 and the function q_s during inflation as well as during the oscillatory stage, respectively



839 Page 8 of 9 Eur. Phys. J. C (2019) 79:839

The behaviour of the scalar propagation speed squared c_s^2 during inflation as well as during the oscillatory stage is shown in upper plot of Fig. 4. In the same plot we compare the full expression for c_s^2 (blue line) with those obtained under the slow-roll approximation within the regime $A \gg 1$ (27), which after evaluated at n = 4 gives $c_s^2 = 1/6$ (yellow line). As it can be seen, the full expression for c_s^2 remains constant and positive during the whole inflationary stage, then right after inflation it is suppressed and then rapidly becomes equal to one, and stars to oscillate during around one e-fold before the computation stops. In addition, lower plot shows how the function q_s evolves during inflation as well as during the oscillatory phase. In particular, q_s increases during the last e-folds of inflation, reaching a maximum value shortly after the end of inflation and then starts to oscillate, always taking positive values. In this way, we find that the inflaton oscillates if the mass scale is such that

$$M \gtrsim 1.1 \times 10^{-3} \, M_{pl},$$
 (49)

which in turn provides that the conditions $c_s^2 > 0$ and $q_s > 0$ are satisfied during and after inflation. It is worth mentioning that the above results are within the range obtained for chaotic quadratic inflation for n=1 in Ref. [60]. At this point we would like to stress that previous analysis is intended to be a first approach to overcome the issue of instabilities. In this direction, a further numerical treatment of perturbative dynamics and the transition from unconventional Galileon-dominated regime to the standard phase as well, go beyond the scope of the present work.

4 Conclusions

To summarize, in the present work we studied the viability of chaotic potentials within G-inflation scenario, where the Galileon self-coupling has a power-law form $G(\phi, X) =$ $\frac{c}{M^{4n-1}}X^n$, with M and n being a mass scale and a positive integer power and M, respectively. Firstly, we developed the theoretical framework of potential driven inflation with this generalized Galileon self-coupling at background as well as perturbative levels under the slow-roll approximation. In particular, we derive the expression for the observables as the scalar power spectrum, scalar spectral index and the tensor-to-scalar ratio. Interestingly, it was found that in the regime where the Galileon term dominates over the standard kinetic term $A \gg 1$, the tensor-to-scalar ratio becomes significantly suppressed by a factor $\sim \sqrt{n} A$ in comparison to the standard expression in GR. This distinguishability, at phenomenological level, enabled us the explore the viability of certain scalar potentials for the inflaton, such as monomial one $V(\phi) = V_0(\phi/M_{pl})^p$, which is ruled out by current data for $p \ge 2$. Accordingly, for this monomial potential, we analysed the effect of the power n on the values for n_S and r. In particular, for larger n, the scalar spectral index tends to $\frac{(2+p)\mathcal{N}-2(p+1)}{(2+p)\mathcal{N}+p}$, while the tensor-to-scalar ratio tends to zero. As a specific examples, we studied the cases of chaotic quadratic (p = 2) and quartic quartic (p = 4). For cases, in order to obtain analytic expressions for the background quantities and observables as the scalar power spectrum, scalar spectral index and the tensor-to-scalar ratio as functions of the number of e-folds, we restrict ourselves to the regime where the Galileon term dominates over the standard kinetic term. For each case, by means the current observational bounds on the inflationary observables, we found constraints on the power n, the amplitude of the potential V_0 , and the mass scale M which characterizes the Galileon self-coupling. In this way, monomial potential is bring to be compatible with current observations in this generalized Galileon scenario for $A \gg 1$. However, the issue of instabilities arises if the Galileon term is still dominating over the standard kinetic term after the end of inflation, leading to a negative propagation speed squared of a scalar mode, $c_s^2 < 0$, and subsequently to the instability of small-scale perturbations. In order to clarify this issue, as first approach, we restrict to solve numerically the full background equations for the chaotic quadratic (p = 2) potential and it was found that, in order to avoid the appearance of ghosts and Laplacian instabilities during the subsequent post-inflationary stage, the mass scale M must satisfy the condition $M \gtrsim 1.1 \times 10^{-3} M_{pl}$. This ensures the coherent oscillations of the inflaton field during reheating and the transition to standard radiation-dominated era of Hot Big-Bang. In this direction, a more detailed analysis of the post-inflationary phase should be performed in order to obtain additional constraints on this class of models, particularly from the duration of reheating N_{re} and the reheating temperature T_{re} . We hope to be able to address this point in a future work.

Acknowledgements The authors are grateful to Alexander Vikman for useful comments and suggestions. The author N. V. was supported by Comisión Nacional de Ciencias y Tecnología of Chile through FONDECYT Grant Nº 11170162. The author G. P. thanks the Fundação para a Ciência e Tecnologia (FCT), Portugal, for the financial support to the Center for Astrophysics and Gravitation-CENTRA, Instituto Superior Técnico, Universidade de Lisboa, through the Grant No. UID/FIS/00099/2013. He also thanks the Pontificia Universidad Católica de Valparaíso, where part of the work was completed, for its warmest hospitality.

Data Availability Statement This manuscript has no associated data or the data will not be deposited. [Authors' comment: The present work is a theoretical study and no experimental data has been listed.]

Open Access This article is distributed under the terms of the Creative Commons Attribution 4.0 International License (http://creativecommons.org/licenses/by/4.0/), which permits unrestricted use, distribution, and reproduction in any medium, provided you give appropriate credit to the original author(s) and the source, provide a link to the Creative Commons license, and indicate if changes were made. Funded by SCOAP³.



Eur. Phys. J. C (2019) 79:839 Page 9 of 9 839

References

- 1. A.A. Starobinsky, Phys. Lett. 91B, 99 (1980)
- 2. A. Guth, Phys. Rev. D 23, 347 (1981)
- 3. A. Albrecht, P.J. Steinhardt, Phys. Rev. Lett. 48, 1220 (1982)
- 4. A.D. Linde, Phys. Lett. B 129, 177 (1983)
- K.N. Abazajian et al., Astropart. Phys. 63, 55 (2015). arXiv:1309.5381 [astro-ph.CO]
- 6. A.A. Starobinsky, JETP Lett. 30, 682 (1979)
- 7. V.F. Mukhanov, G.V. Chibisov, JETP Lett. 33, 532 (1981)
- 8. S.W. Hawking, Phys. Lett. B 115, 295 (1982)
- 9. A. Guth, S.-Y. Pi, Phys. Rev. Lett. 49, 1110 (1982)
- 10. A.A. Starobinsky, Phys. Lett. B 117, 175 (1982)
- J.M. Bardeen, P.J. Steinhardt, M.S. Turner, Phys. Rev. D 28, 679 (1983)
- D.H. Lyth, A.R. Liddle, (Cambridge University Press, Cambridge, 2009), p. 497. https://doi.org/10.1017/CBO9780511819209
- 13. L.F. Abbott, E. Farhi, M.B. Wise, Phys. Lett. 117B, 29 (1982)
- A. Albrecht, P.J. Steinhardt, M.S. Turner, F. Wilczek, Phys. Rev. Lett. 48, 1437 (1982)
- L. Dai, M. Kamionkowski, J. Wang, Phys. Rev. Lett. 113, 041302 (2014). arXiv:1404.6704 [astro-ph.CO]
- J.B. Munoz, M. Kamionkowski, Phys. Rev. D. 91(4), 043521 (2015). arXiv:1412.0656 [astro-ph.CO]
- J.L. Cook, E. Dimastrogiovanni, D.A. Easson, L.M. Krauss, JCAP 1504, 047 (2015). arXiv:1502.04673 [astro-ph.CO]
- 18. A.G. Riess et al., Astron. J. 116, 1009 (1998)
- 19. S. Perlmutter et al., Astrophys. J. **517**, 565 (1999)
- G. Hinshaw et al. (WMAP Collaboration), Astrophys. J. Suppl. 208, 19 (2013). arXiv:1212.5226 [astro-ph.CO]
- P.A.R. Ade et al. (Planck Collaboration), Astron. Astrophys. 594, A13 (2016). arXiv:1502.01589 [astro-ph.CO]
- N. Aghanim et al. (Planck Collaboration). arXiv:1807.06209 [astro-ph.CO]
- D.J. Eisenstein et al. (SDSS Collaboration), Astrophys. J. 633, 560 (2005). arXiv:astro-ph/0501171
- W.J. Percival et al. (SDSS Collaboration), Mon. Not. R. Astron. Soc. 401, 2148 (2010). arXiv:0907.1660 [astro-ph.CO]
- 25. S. Weinberg, Rev. Mod. Phys. 61, 1 (1989)
- T.P. Sotiriou, V. Faraoni, Rev. Mod. Phys. 82, 451 (2010). arXiv:0805.1726 [gr-qc]
- A. De Felice, S. Tsujikawa, Living Rev. Relat. 13, 3 (2010). arXiv:1002.4928 [gr-qc]
- 28. C. Brans, R.H. Dicke, Phys. Rev. 124, 925 (1961)
- G.R. Dvali, G. Gabadadze, M. Porrati, Phys. Lett. B 485, 208 (2000). arXiv:hep-th/0005016
- A. Nicolis, R. Rattazzi, E. Trincherini, Phys. Rev. D 79, 064036 (2009). arXiv:0811.2197 [hep-th]
- T. Clifton, P.G. Ferreira, A. Padilla, C. Skordis, Phys. Rept. 513, 1 (2012). arXiv:1106.2476 [astro-ph.CO]
- 32. G.W. Horndeski, Int. J. Theor. Phys. 10, 363-384 (1974)
- A. De Felice, T. Kobayashi, S. Tsujikawa, Phys. Lett. B 706, 123 (2011). arXiv:1108.4242 [gr-qc]
- 34. C. Armendariz-Picon, V.F. Mukhanov, P.J. Steinhardt, Phys. Rev. Lett. 85, 4438 (2000). arXiv:astro-ph/0004134
- T. Kobayashi, M. Yamaguchi, J. Yokoyama, Prog. Theor. Phys. 126, 511 (2011). arXiv:1105.5723 [hep-th]
- T. Kobayashi, M. Yamaguchi, J. Yokoyama, Phys. Rev. Lett. 105, 231302 (2010). arXiv:1008.0603 [hep-th]
- C. Deffayet, X. Gao, D.A. Steer, G. Zahariade, Phys. Rev. D 84, 064039 (2011). arXiv:1103.3260 [hep-th]
- C. Charmousis, E.J. Copeland, A. Padilla, P.M. Saffin, Phys. Rev. Lett. 108, 051101 (2012). arXiv:1106.2000 [hep-th]
- 39. T. Kobayashi, Rept. Prog. Phys. 82(8), 086901 (2019)

- C. Deffayet, O. Pujolas, I. Sawicki, A. Vikman, JCAP 1010, 026 (2010). arXiv:1008.0048 [hep-th]
- 41. O. Pujolas, I. Sawicki, A. Vikman, JHEP **1111**, 156 (2011). arXiv:1103.5360 [hep-th]
- 42. T. Helpin, M.S. Volkov. arXiv:1906.07607 [hep-th]
- B.P. Abbott et al. (LIGO Scientific and Virgo Collaborations), Phys. Rev. Lett. 119(16), 161101 (2017). arXiv:1710.05832 [gr-qc]
- B.P. Abbott et al. (LIGO Scientific and Virgo and Fermi-GBM and INTEGRAL Collaborations), Astrophys. J. 848(2), L13 (2017). arXiv:1710.05834 [astro-ph.HE]
- L. Lombriser, A. Taylor, JCAP 1603, 031 (2016). https://doi. org/10.1088/1475-7516/2016/03/031. arXiv:1509.08458 [astro-ph.CO]
- L. Lombriser, N.A. Lima, Phys. Lett. B 765, 382 (2017). https://doi.org/10.1016/j.physletb.2016.12.048. arXiv:1602.07670 [astro-ph.CO]
- T. Baker, E. Bellini, P.G. Ferreira, M. Lagos, J. Noller, I. Sawicki, Phys. Rev. Lett. 119(25), 251301 (2017)
- J. Sakstein, B. Jain, Phys. Rev. Lett. 119(25), 251303 (2017). arXiv:1710.05893 [astro-ph.CO]
- D. Langlois, R. Saito, D. Yamauchi, K. Noui, Phys. Rev. D 97(6), 061501 (2018)
- Y. Akrami et al. (Planck Collaboration). arXiv:1807.06211 [astroph CO]
- 51. A. Pich. arXiv:0705.4264 [hep-ph]
- 52. P.W. Higgs, Phys. Rev. Lett. 13, 508 (1964)
- 53. F. Englert, R. Brout, Phys. Rev. Lett. 13, 321 (1964)
- 54. A.D. Linde, Phys. Lett. 129B, 177 (1983)
- T. Tenkanen, JCAP 1712(12), 001 (2017). arXiv:1710.02758 [astro-ph.CO]
- L. Boubekeur, E. Giusarma, O. Mena, H. Ramírez, Phys. Rev. D 91, 103004 (2015). arXiv:1502.05193 [astro-ph.CO]
- A. Linde, M. Noorbala, A. Westphal, JCAP 1103, 013 (2011). arXiv:1101.2652 [hep-th]
- 58. N. Makino, M. Sasaki, Prog. Theor. Phys. 86, 103 (1991)
- S. Tsujikawa, J. Ohashi, S. Kuroyanagi, A. De Felice, Phys. Rev. D. 88(2), 023529 (2013). https://doi.org/10.1103/PhysRevD.88. 023529. arXiv:1305.3044 [astro-ph.CO]
- J. Ohashi, S. Tsujikawa, JCAP 1210, 035 (2012). arXiv:1207.4879
 [gr-qc]
- P.A.R. Ade et al. (BICEP2 and Keck Array Collaborations), Phys. Rev. Lett. 121, 221301 (2018). arXiv:1810.05216 [astro-ph.CO]
- H. Ramírez, S. Passaglia, H. Motohashi, W. Hu, O. Mena, JCAP. 1804(04(, 039 (2018). arXiv:1802.04290 [astro-ph.CO]
- 63. Z. Teimoori, K. Karami, Astrophys. J. **864**(1), 41 (2018)
- A. De Felice, S. Tsujikawa, J. Elliston, R. Tavakol, JCAP 1108, 021 (2011). arXiv:1105.4685 [astro-ph.CO]
- R. Herrera, N. Videla, M. Olivares, Eur. Phys. J. C. 78(11), 934 (2018). arXiv:1806.04232 [gr-qc]
- A. De Felice, S. Tsujikawa, Phys. Rev. D 84, 124029 (2011). arXiv:1008.4236 [hep-th]
- A. De Felice, S. Tsujikawa, Phys. Rev. D 84, 083504 (2011). arXiv:1107.3917 [gr-qc]
- A. De Felice, S. Tsujikawa, JCAP 1303, 030 (2013). arXiv:1301.5721 [hep-th]
- P. González, G.A. Palma, N. Videla, JCAP. 1812(12), 001 (2018). arXiv:1805.10360 [hep-th]

